

FALL 2012 Student Course Evaluation Results - Department of Music (MUS)

This PDF contains SEI results for AMUS180-003 (FA12-250351). The first section of the report contains student reported demographic information. In the second part of the analysis, the average values of all individual questions are listed, including a profile line. The report concludes with a compiled list of all student comments regarding the course.

Please contact Institutional Research at 482-6863 or email: courseevaluation@louisiana.edu if you have any questions.

Thank you for your cooperation.

Sincerely,

Office of Institutional Research

Robert K Willey

AMUS180-003 No. of responses = 3



Overall indicators Global Index + 5 4 3 2 1 av.=4.9 Please complete the following survey about the + 5 4 3 2 1 av.=4.9

Survey Results

Relative Frequencies of answers Std. Dev. Mean Median Question text Left pole Scale Right pole n=No. of responses av.=Mean md=Median ab.=Abstention

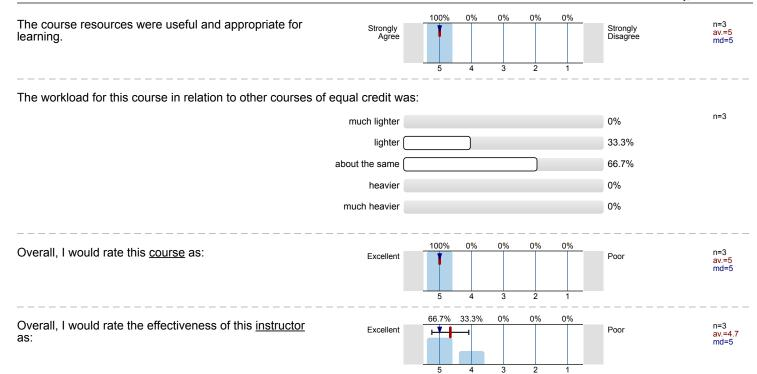
Please complete the following survey about the course:

course:



what grade do you expect in this course?			
A		100%	n=3
В		0%	
С		0%	
D		0%	
F		0%	
What instructional resources were used in this course? Check all that ap	pply.		
Moodle		100%	n=3
Required text		100%	
Lectures		33.3%	
Syllabus		66.7%	
Library		0%	
Projection System		0%	
Video Presentation		0%	
PowerPoint Presentation		0%	
Other, please complete question below		33.3%	
Other, please complete question below		33.376	
What activities and resources were required of students? Check all that			n=3
Student presentation		66.7%	11-3
Studio projects		0%	
Specific course software		0%	
Group projects		33.3%	
Field trip/field experience		0%	
Research projects		0%	
Simulation		0%	
Other, please complete question below		66.7%	
How many classes did you miss?			
0-2		66.7%	n=3
3-4		33.3%	
5-6		0%	
7-8		0%	
More than 8		0%	
How many hours per week did you spend outside of class preparing for t	his course?		
0-2		66.7%	n=3
3-5		33.3%	
6-8		0%	
9-10		0%	
9-10 More than 10		0%	
More than 10		U%	





Profile

Subunit: Department of Music (MUS)

Name of the instructor:

Name of the course: (Name of the survey)

Robert K Willey AMUS180-003 (FA12-250351)

Comparative line: Department of Music Average - FALL

Values used in the profile line: Mean

Please complete the following survey about the course:

The instructor made appropriate use of illustrations, demonstrations, examples, and/or required

I turned in all required materials on time.

The instructor provided feedback on my performance within a reasonable time.

The instructor explained subject matter in a way that I could understand.

The instructor created an atmosphere where ideas can be exchanged freely and easily.

I learned a lot in this course.

The instructor spoke audibly and clearly.

This course challenged me to think.

The instructor was available for scheduled appointments outside of class.

Expectations on assignments, projects, and/or exams were clearly communicated.

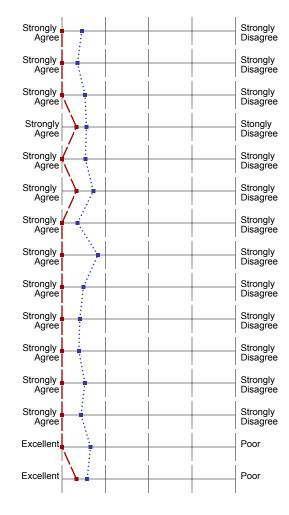
The instructor was respectful to students.

The physical environment (facility) was conducive to learning.

The course resources were useful and appropriate for learning.

Overall, I would rate this course as:

Overall, I would rate the effectiveness of this <u>instructor</u> as:



n=3	av.=5.0	md=5.0	dev.=0.0
n=931	av.=4.5	md=5.0	dev.=0.9
n=1	av.=5.0	md=5.0	dev.=0.0
n=873	av.=4.6	md=5.0	dev.=0.8
n=3	av.=5.0	md=5.0	dev.=0.0
n=924	av.=4.5	md=5.0	dev.=1.0
n=3	av.=4.7	md=5.0	dev.=0.6
n=929	av.=4.4	md=5.0	dev.=1.0
n=3	av.=5.0	md=5.0	dev.=0.0
n=903	av.=4.5	md=5.0	dev.=1.0
n=3	av.=4.7	md=5.0	dev.=0.6
n=950	av.=4.3	md=5.0	dev.=1.1
n=3	av.=5.0	md=5.0	dev.=0.0
n=921	av.=4.6	md=5.0	dev.=0.8
n=3	av.=5.0	md=5.0	dev.=0.0
n=944	av.=4.2	md=5.0	dev.=1.1
n=2	av.=5.0	md=5.0	dev.=0.0
n=829	av.=4.5	md=5.0	dev.=0.9
n=2	av.=5.0	md=5.0	dev.=0.0
n=943	av.=4.6	md=5.0	dev.=0.9
n=3	av.=5.0	md=5.0	dev.=0.0
n=925	av.=4.6	md=5.0	dev.=0.9
n=3	av.=5.0	md=5.0	dev.=0.0
n=900	av.=4.5	md=5.0	dev.=1.0
n=3	av.=5.0	md=5.0	dev.=0.0
n=916	av.=4.6	md=5.0	dev.=0.9
n=3	av.=5.0	md=5.0	dev.=0.0
n=982	av.=4.3	md=5.0	dev.=1.0
n=3	av.=4.7	md=5.0	dev.=0.6
n=973	av.=4.4	md=5.0	dev.=1.0

Comments Report

Please complete the following survey about the course:

If you marked "Other" in the question above, please list the instructional resources used in this course below.

■ Performance

If you marked "Other" in the question above, please list the activities and resources required of students in the space below.

- Performance
- Various Performances



FALL 2012 Student Course Evaluation Results - Department of Music (MUS)

This PDF contains SEI results for MUS238-001 (FA12-249912). The first section of the report contains student reported demographic information. In the second part of the analysis, the average values of all individual questions are listed, including a profile line. The report concludes with a compiled list of all student comments regarding the course.

Please contact Institutional Research at 482-6863 or email: courseevaluation@louisiana.edu if you have any questions.

Thank you for your cooperation.

Sincerely,

Office of Institutional Research

Robert K Willey

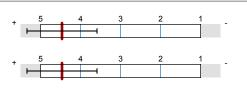
MUS238-001 No. of responses = 3



Overall indicators

Global Index

Please complete the following survey about the course:

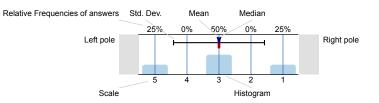


av.=4.5

Survey Results

Legend

Question text




n=No. of responses av.=Mean md=Median ab.=Abstention

n=3


n=3

Please complete the following survey about the course:

What is the college of your major?

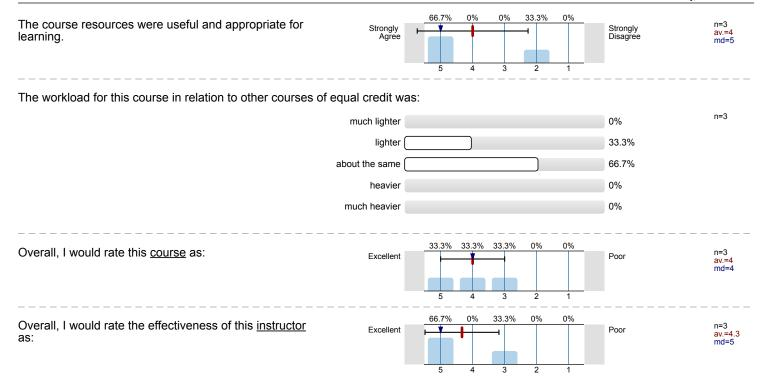


What is your classification?



What grade do you expect in this course?				
A		66.7%	n=3	
В		33.3%		
С		0%		
D		0%		
F		0%		
What instructional resources were used in this course? Check all that ap	ply.			
Moodle		100%	n=3	
Required text		100%		
Lectures		100%		
Syllabus		66.7%		
Library		0%		
Projection System		33.3%		
Video Presentation		66.7%		
PowerPoint Presentation		0%		
Other, please complete question below		33.3%		
What activities and resources were required of students? Check all that	apply.			
Student presentation		66.7%	n=3	
Studio projects		66.7%		
Specific course software		0%		
Group projects		66.7%		
Field trip/field experience		33.3%		
Research projects		66.7%		
Simulation		33.3%		
Other, please complete question below		0%		
Other, please complete question selow		070		
How many classes did you miss?				
0-2		33.3%	n=3	
3-4		33.3%		
5-6		33.3%		
7-8		0%		
More than 8		0%		
How many hours per week did you spend outside of class preparing for this course?				
0-2		0%	n=3	
3-5		100%		
6-8		0%		
9-10		0%		
More than 10		0%		





Profile

Subunit: Department of Music (MUS)

Name of the instructor:

Robert K Willey

Name of the course: (Name of the survey)

MUS238-001 (FA12-249912)

Comparative line:

Department of Music Average - FALL

Values used in the profile line: Mean

Please complete the following survey about the course:

The instructor made appropriate use of illustrations, demonstrations, examples, and/or required

I turned in all required materials on time.

The instructor provided feedback on my performance within a reasonable time.

The instructor explained subject matter in a way that I could understand.

The instructor created an atmosphere where ideas can be exchanged freely and easily.

I learned a lot in this course.

The instructor spoke audibly and

clearly.

This course challenged me to think.

The instructor was available for scheduled appointments outside of class.

Expectations on assignments, projects, and/or exams were clearly communicated.

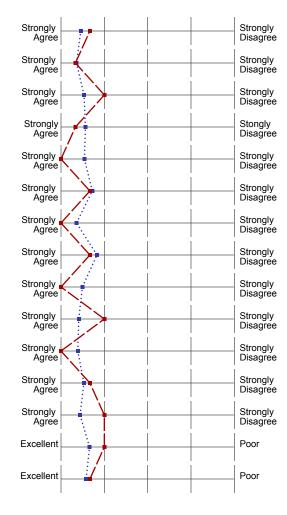
The instructor was respectful to students.

The physical environment (facility) was conducive to learning.

The course resources were useful and appropriate for learning.

Overall, I would rate this course as:

Overall, I would rate the effectiveness of this <u>instructor</u> as:



n=3	av.=4.3	md=5.0	dev.=1.2
n=931	av.=4.5	md=5.0	dev.=0.9
n=3	av.=4.7	md=5.0	dev.=0.6
n=873	av.=4.6	md=5.0	dev.=0.8
n=3	av.=4.0	md=5.0	dev.=1.7
n=924	av.=4.5	md=5.0	dev.=1.0
n=3	av.=4.7	md=5.0	dev.=0.6
n=929	av.=4.4	md=5.0	dev.=1.0
n=3	av.=5.0	md=5.0	dev.=0.0
n=903	av.=4.5	md=5.0	dev.=1.0
n=3	av.=4.3	md=5.0	dev.=1.2
n=950	av.=4.3	md=5.0	dev.=1.1
n=3	av.=5.0	md=5.0	dev.=0.0
n=921	av.=4.6	md=5.0	dev.=0.8
n=3	av.=4.3	md=5.0	dev.=1.2
n=944	av.=4.2	md=5.0	dev.=1.1
n=3	av.=5.0	md=5.0	dev.=0.0
n=829	av.=4.5	md=5.0	dev.=0.9
n=3	av.=4.0	md=5.0	dev.=1.7
n=943	av.=4.6	md=5.0	dev.=0.9
n=3	av.=5.0	md=5.0	dev.=0.0
n=925	av.=4.6	md=5.0	dev.=0.9
n=3	av.=4.3	md=5.0	dev.=1.2
n=900	av.=4.5	md=5.0	dev.=1.0
n=3	av.=4.0	md=5.0	dev.=1.7
n=916	av.=4.6	md=5.0	dev.=0.9
n=3	av.=4.0	md=4.0	dev.=1.0
n=982	av.=4.3	md=5.0	dev.=1.0
n=3	av.=4.3	md=5.0	dev.=1.2
n=973	av.=4.4	md=5.0	dev.=1.0

Comments Report

Please complete the following survey about the course:

If you marked "Other" in the question above, please list the instructional resources used in this course below.

■ Direct application of the of the music industry in music-related events on campus

Please provide any comments about the course or instructor in the space below, including ways to improve instruction.

- Dr. Willey is a great teacher. I have learned a lot more than I thought I would in this class. Two thumbs up.
- Great man and inspirational when coming to taking initiative in the music industry as well as other aspects of a future career, but the entirety of the course seemed to steer off-topic (without mind being paid particularly).



FALL 2012 Student Course Evaluation Results - Department of Music (MUS)

This PDF contains SEI results for MUS376-001 (FA12-249960). The first section of the report contains student reported demographic information. In the second part of the analysis, the average values of all individual questions are listed, including a profile line. The report concludes with a compiled list of all student comments regarding the course.

Please contact Institutional Research at 482-6863 or email: courseevaluation@louisiana.edu if you have any questions.

Thank you for your cooperation.

Sincerely,

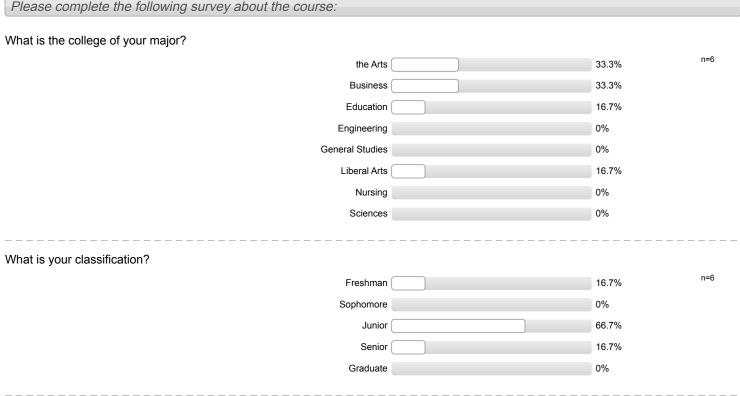
Office of Institutional Research

Robert K Willey

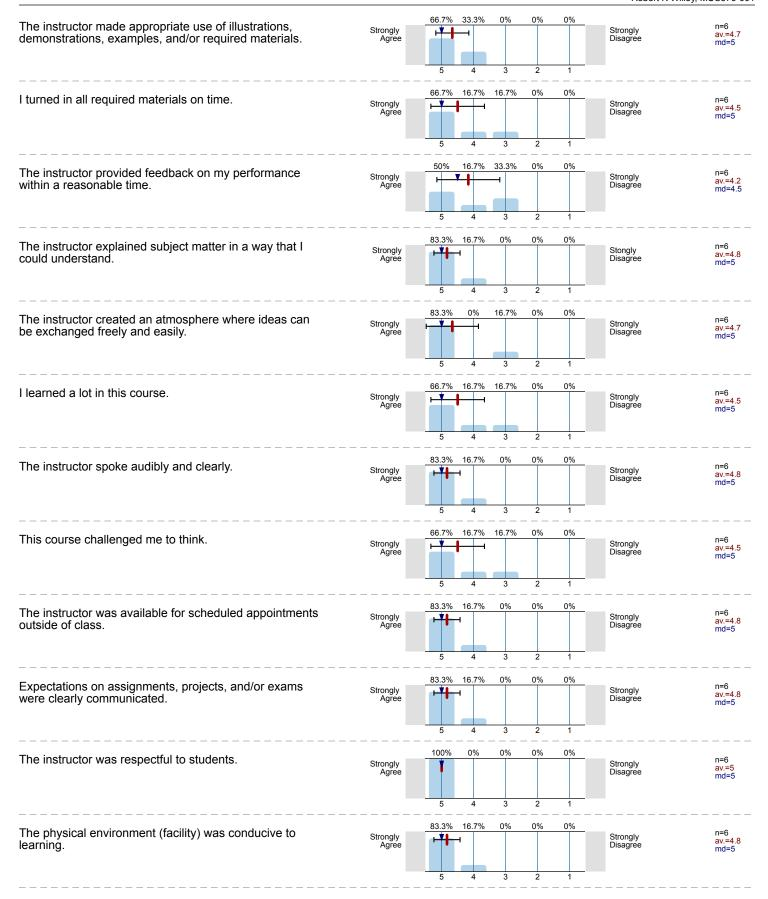
MUS376-001 No. of responses = 6

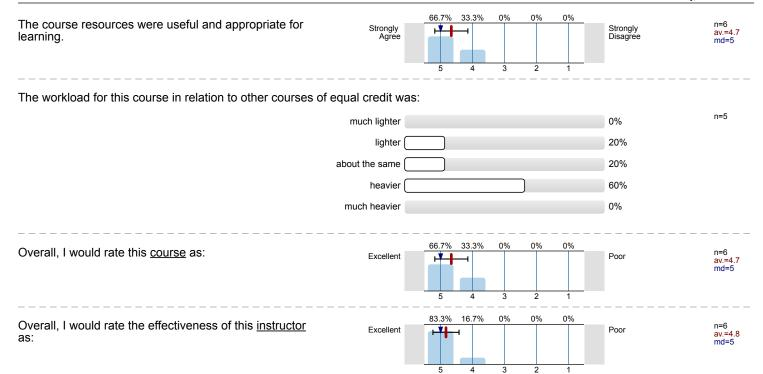


Overall indicators Global Index Please complete the following survey about the av.=4.7 course: Survey Results Legend Relative Frequencies of answers Mean Median 50% 0% n=No. of responses av.=Mean md=Median ab.=Abstention Question text Left pole Right pole Histogram Scale Please complete the following survey about the course:



### 1975 1975	What grade do you expect in this course?				
C	A		50%	n=6	
D	В		33.3%		
What instructional resources were used in this course? Check all that apply. Moodle	С		16.7%		
Mode 100%	D		0%		
Moodie	F		0%		
Moodie					
Required text	What instructional resources were used in this course? Check all that ap	oply.			
Lectures	Moodle		100%	n=6	
Syllabus 33.3% Library 16.7% 16.7% Projection System 66.7% Video Presentation 50% 50% PowerPoint Presentation 0% 0% 0% 0% 0% 0% 0% 0	Required text		83.3%		
Library 16.7% Projection System 66.7% 166.7%	Lectures		100%		
Projection System	Syllabus		33.3%		
Video Presentation 50% PowerPoint Presentation 0% 0% 0% 0% 0% 0% 0% 0	Library		16.7%		
PowerPoint Presentation 0% Other, please complete question below 0%	Projection System		66.7%		
What activities and resources were required of students? Check all that apply. Student presentation	Video Presentation		50%		
What activities and resources were required of students? Check all that apply. Student presentation	PowerPoint Presentation		0%		
Student presentation	Other, please complete question below		0%		
Student presentation					
Student presentation	What activities and resources were required of students? Check all that	apply.			
Studio projects 100% Specific course software 83.3% Group projects 66.7% Field trip/field experience 16.7% Research projects 16.7% Simulation 0% Other, please complete question below 0% How many classes did you miss? 0-2 50% 3-4 16.7% 5-6 33.3% 7-8 0% More than 8 0% How many hours per week did you spend outside of class preparing for this course? 0-2 16.7% 16.7%			100%	n=6	
Specific course software 83.3% 66.7% Field trip/field experience 16.7% 16.7% Research projects 16.7% Simulation 0% 0% 0% 0% 0% 0% 0% 0			100%		
Group projects 66.7% Field trip/field experience 16.7% Research projects 16.7% Simulation 0% Other, please complete question below 0% How many classes did you miss?			_		
Field trip/field experience 16.7% Research projects 16.7% Simulation 0% Other, please complete question below 0% How many classes did you miss? 0-2 50% n=6 3-4 16.7% 5-6 33.3% 7-8 0% More than 8 0% How many hours per week did you spend outside of class preparing for this course? 0-2 16.7% n=6 3-5 50% 6-8 0% 9-10 16.7%					
Research projects 16.7% Simulation 0% Other, please complete question below 0% How many classes did you miss?			16.7%		
Simulation 0% Other, please complete question below 0% How many classes did you miss? 0-2 50% n=6 3-4 16.7% 5-6 33.3% 7-8 0% More than 8 0% How many hours per week did you spend outside of class preparing for this course? 0-2 16.7% n=6 3-5 50% 6-8 0% 9-10 16.7%					
Other, please complete question below 0% How many classes did you miss? 0-2 50% 16.7% 5-6 33.3% 7-8 0% More than 8 0% How many hours per week did you spend outside of class preparing for this course? 0-2 16.7% 16.7% 16.7% 16.7% 16.7% 16.7%					
How many classes did you miss? 0-2 50% n=6 3-4 16.7% 5-6 33.3% 7-8 0% More than 8 0% How many hours per week did you spend outside of class preparing for this course? 0-2 16.7% n=6 3-5 50% 6-8 0% 9-10 16.7%					
0-2 50% n=6 3-4 16.7% 5-6 33.3% 7-8 0% More than 8 0% How many hours per week did you spend outside of class preparing for this course? 0-2 16.7% n=6 3-5 50% 6-8 0% 9-10 16.7%			y		
0-2 50% 3-4 16.7% 5-6 33.3% 7-8 0% More than 8 0% How many hours per week did you spend outside of class preparing for this course? 0-2 16.7% 16.7% n=6 9-10 0% 16.7%	How many classes did you miss?				
5-6 33.3% 7-8 0% More than 8 0% How many hours per week did you spend outside of class preparing for this course? 0-2 16.7% 3-5 50% 6-8 0% 9-10 16.7%	0-2		50%	n=6	
T-8 More than 8 0% How many hours per week did you spend outside of class preparing for this course? 0-2 16.7% 16.7% 16.7% 16.7%	3-4		16.7%		
How many hours per week did you spend outside of class preparing for this course? 0-2 16.7% 16.7% 16.7% 3-5 50% 6-8 0% 9-10 16.7%	5-6		33.3%		
How many hours per week did you spend outside of class preparing for this course? 0-2 16.7% 3-5 50% 6-8 0% 9-10 16.7%	7-8		0%		
0-2 16.7% n=6 3-5 50% 6-8 0% 9-10 16.7%	More than 8		0%		
0-2 16.7% n=6 3-5 50% 6-8 0% 9-10 16.7%					
0-2 16.7% 3-5 50% 6-8 0% 9-10 16.7%	How many hours per week did you spend outside of class preparing for this course?				
6-8 0% 9-10 16.7%	0-2		16.7%	n=6	
6-8 0% 9-10 16.7%	3-5		50%		
	6-8		0%		
More than 10 16.7%	9-10		16.7%		
	More than 10		16.7%		





Profile

Subunit: Department of Music (MUS)

Name of the instructor:

Name of the course: (Name of the survey)

Robert K Willey MUS376-001 (FA12-249960)

Comparative line: Department of Music Average - FALL

Values used in the profile line: Mean

Please complete the following survey about the course:

The instructor made appropriate use of illustrations, demonstrations, examples, and/or required

I turned in all required materials on time.

The instructor provided feedback on my performance within a reasonable time.

The instructor explained subject matter in a way that I could understand.

The instructor created an atmosphere where ideas can be exchanged freely and easily.

I learned a lot in this course.

The instructor spoke audibly and clearly.

This course challenged me to think.

The instructor was available for scheduled appointments outside of class.

Expectations on assignments, projects, and/or exams were clearly communicated.

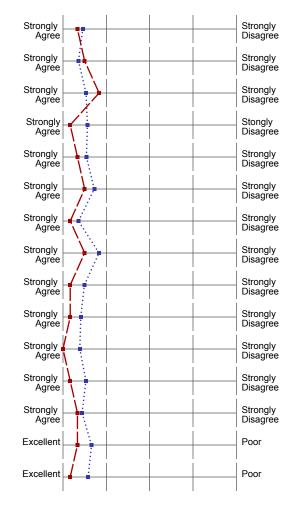
The instructor was respectful to students.

The physical environment (facility) was conducive to learning.

The course resources were useful and appropriate for learning.

Overall, I would rate this course as:

Overall, I would rate the effectiveness of this <u>instructor</u> as:



n=6	av.=4.7	md=5.0	dev.=0.5
n=931	av.=4.5	md=5.0	dev.=0.9
n=6	av.=4.5	md=5.0	dev.=0.8
n=873	av.=4.6	md=5.0	dev.=0.8
n=6	av.=4.2	md=4.5	dev.=1.0
n=924	av.=4.5	md=5.0	dev.=1.0
n=6	av.=4.8	md=5.0	dev.=0.4
n=929	av.=4.4	md=5.0	dev.=1.0
n=6	av.=4.7	md=5.0	dev.=0.8
n=903	av.=4.5	md=5.0	dev.=1.0
n=6	av.=4.5	md=5.0	dev.=0.8
n=950	av.=4.3	md=5.0	dev.=1.1
n=6	av.=4.8	md=5.0	dev.=0.4
n=921	av.=4.6	md=5.0	dev.=0.8
n=6	av.=4.5	md=5.0	dev.=0.8
n=944	av.=4.2	md=5.0	dev.=1.1
n=6	av.=4.8	md=5.0	dev.=0.4
n=829	av.=4.5	md=5.0	dev.=0.9
n=6	av.=4.8	md=5.0	dev.=0.4
n=943	av.=4.6	md=5.0	dev.=0.9
n=6	av.=5.0	md=5.0	dev.=0.0
n=925	av.=4.6	md=5.0	dev.=0.9
n=6	av.=4.8	md=5.0	dev.=0.4
n=900	av.=4.5	md=5.0	dev.=1.0
n=6	av.=4.7	md=5.0	dev.=0.5
n=916	av.=4.6	md=5.0	dev.=0.9
n=6	av.=4.7	md=5.0	dev.=0.5
n=982	av.=4.3	md=5.0	dev.=1.0
n=6	av.=4.8	md=5.0	dev.=0.4
n=973	av.=4.4	md=5.0	dev.=1.0

Comments Report

Please complete the following survey about the course:

If you marked "Other" in the question above, please list the instructional resources used in this course below.

■ midi equipment, recording equipment and software

Please provide any comments about the course or instructor in the space below, including ways to improve instruction.

■ I had fell ill, but he was patient and caring:) he's a awesome teacher. I still caught up with the work I missed though.